## **ZANEEN**®

## **HAUL 1 LIGHT SURFACE**

### D92102R9-

base number

Finish Options

1. To build a product code in our configurator select the specify button on the base model # product page

2. To build a manual product code on this datasheet choose from the options listed below in blue font and add the suffix to the base model #

#### GENERAL

Series: Haul	
Subseries: Haul 1 Light	
Brand: Milan	
Division: Design	
Mounting Type: Surface	
Mounting Location: Ceiling	
Subcategory: Downlight	

Mounting Location: Centing
Subcategory: Downlight
PHYSICAL
Shape: Cylinder
Diameter (mm): 55
Diameter (in): 2 <sup>3</sup> / <sub>16</sub>
Height (mm): 127
Height (in): 5
Max. Overall Height (mm): 199
Max. Overall Height (in): $7\frac{13}{16}$
Extension (mm): 72
Extension (in): 2 <sup>13</sup> / <sub>16</sub>
Light Distribution: Adjustable / Direct
Fixture Finish: MWL / MBQ
Fixture Material: Extruded Aluminum


FIXTURE FITTISTI: MWL/ MDQ	
Fixture Material: Extruded Aluminum	
ELECTRICAL	
Lamp Type: LED	
Input Wattage (W): 5	
Dimming: Electronic Low Voltage Dimming	
Input Voltage (V): 120Vac Direct Line	
LED	
Number of LEDs: 1	
Color Temperature (°K): 3000	
Max. Delivered Lumen (lm): 500	
CRI: >90 CRI	
Lamp Life (hrs): 50000	
OPTICAL	
Poam Anglo: 25	

Beam Angle: 35

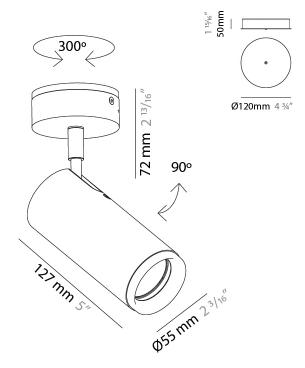
Adjustability: Rotational 300°; Tilt 90°

#### RATINGS AND CERTIFICATIONS

 $\underline{\hbox{Certified By: Certified for North American Standards}}$ 







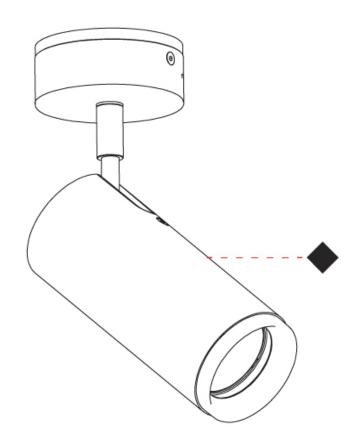




## **HAUL 1 LIGHT SURFACE**

D92102R9-

PROJECT	
TYPE	
SPECIFIER	
QUANTITY	
DATE	







### D92105R9-

base number

Options

1.To build a product code in our configurator select the specify button on the base model # product page

2. To build a manual product code on this datasheet choose from the options listed below in blue font and add the suffix to the base model #

#### GENERAL

Series: Haul	
Subseries: Haul - Ceiling	
Brand: Milan	
Division: Design	
Mounting Type: Surface	
Mounting Location: Ceiling	
Subcategory: Downlight	

#### PHYSICAL

PHYSICAL
Shape: Cylinder
Diameter (mm): 40
Diameter (in): 1 % 16
Height (mm): 153
Height (in): 6
Light Distribution: Direct
Fixture Finish: MWL / MBQ
Fixture Material: Extruded Aluminum

#### **ELECTRICAL**

Lamp Type: LED
Input Wattage (W): 5
Dimming: Electronic Low Voltage Dimming
Input Voltage (V): 120Vac Direct Line

### LED

Number of LEDs: 1
Color Temperature (°K): 3000
Max. Delivered Lumen (lm): 500
CRI: >90 CRI
Lamp Life (hrs): 50000

#### OPTICAL

Beam Angle: 35

## RATINGS AND CERTIFICATIONS

 $\underline{\hbox{Certified By: Certified for North American Standards}}$ 







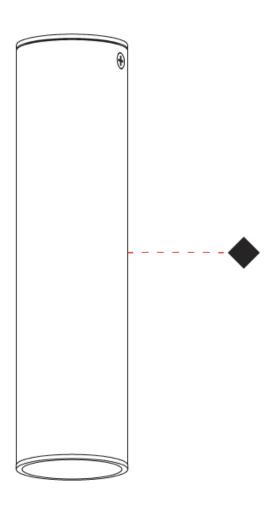
Ø40 mm 1 9/16"





D92105R9-

PROJECT	
ТҮРЕ	
SPECIFIER	
QUANTITY	
DATE	





## ZANEEN

### **HAUL 3 LIGHT SURFACE**

#### D92109R9-

base number

Options

1.To build a product code in our configurator select the specify button on the base model # product page

2. To build a manual product code on this datasheet choose from the options listed below in blue font and add the suffix to the base model #

#### **GENERAL**

Series: Haul Subseries: Haul 3 Light Brand: Milan Division: Design Mounting Type: Surface Mounting Location: Ceiling

Subcategory: Downlight PHYSICAL Shape: Cylinder Length (mm): 130 Length (in):  $5\frac{1}{8}$ Width (mm): 40 Width (in): 1 % Height (mm): 123 Height (in): 4 13/16 Light Distribution: Adjustable / Direct Fixture Finish: MWL / MBQ Fixture Material: Extruded Aluminum

#### **ELECTRICAL**

Lamp Type: LED Input Wattage (W): 15 Total Output Wattage (W): 12 Dimming: Electronic Low Voltage Dimming Input Voltage (V): 120Vac Direct Line

LED Number of LEDs: 3 Color Temperature (°K): 3000 Max. Delivered Lumen (lm): 1500 CRI: >90 CRI Lamp Life (hrs): 50000 OPTICAL

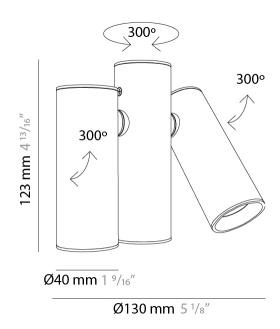
Beam Angle: 35 Adjustability: Rotational; Tilt 300°

#### **RATINGS AND CERTIFICATIONS**

Certified By: Certified for North American Standards







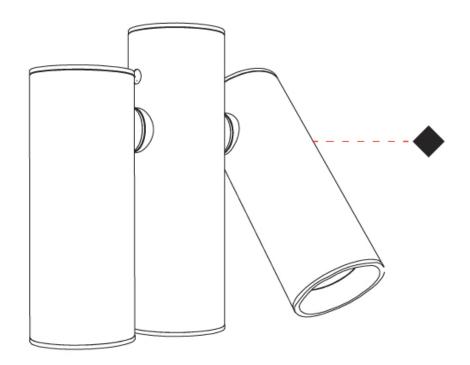




## **HAUL 3 LIGHT SURFACE**

D92109R9-

PROJECT	
ТУРЕ	
SPECIFIER	
QUANTITY	
DATE	





# **ZANEEN**<sub>®</sub>

## **HAUL 2 LIGHT SURFACE**

### D92192R9-

base number

Finish Options

 $1. To \ build\ a\ product\ code\ in\ our\ configurator\ select\ the\ specify\ button\ on\ the\ base\ model\ \#\ product\ page$ 

2. To build a manual product code on this datasheet choose from the options listed below in blue font and add the suffix to the base model #

#### GENERAL

Series: Haul	
Subseries: Haul 2 Light	
Brand: Milan	
Division: Design	
Mounting Type: Surface	
Mounting Location: Ceiling	

Subcategory: Spots
PHYSICAL
Shape: Cylinder
Diameter (mm): 40
Diameter (in): 1 $^{9}\!\!/_{16}$
Width (mm): 85
Width (in): 3 3/8
Height (mm): 80
Height (in): 4 $\frac{7}{8}$
Light Distribution: Adjustable / Direct
Fixture Finish: MWL / MBQ
Fixture Material: Extruded Aluminum

#### ELECTRICAL

ELECTRICAL
Lamp Type: LED
Input Wattage (W): 10
Total Output Wattage (W): 8
Dimming: Electronic Low Voltage Dimming
Input Voltage (V): 120Vac Direct Line

#### I FD

LED	
Number of LEDs: 2	
Color Temperature (°K): 3000	
Max. Delivered Lumen (lm): 1000	
CRI: >90 CRI	
Lamp Life (hrs): 50000	

#### OPTICAL

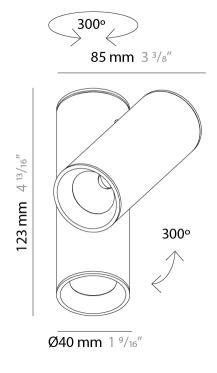
Bea	am Angle: 35	
Adj	ustability: Rotational; Tilt 300	)°

#### RATINGS AND CERTIFICATIONS

Cer	tified	By: Certified for North American Standards	







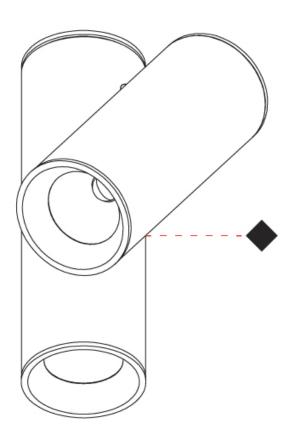




## **HAUL 2 LIGHT SURFACE**

D92192R9-

PROJECT	
TYPE	-
SPECIFIER	_
QUANTITY	-
DATE	-





## **ZANEEN**®

## **HAUL - CEILING SURFACE**

#### D92247-

base number

Options

1. To build a product code in our configurator select the specify button on the base model # product page

2. To build a manual product code on this datasheet choose from the options listed below in blue font and add the suffix to the base model #

#### GENERAL

Series: Haul	
Subseries: Haul - Ceiling	
Brand: Milan	
Division: Design	
Mounting Type: Surface	
Mounting Location: Ceiling	
Subcategory: Spots	

PHYSICAL
Shape: Cylinder
Diameter (mm): 40
Diameter (in): 1 <sup>9</sup> / <sub>16</sub>
Length (mm): 98
Length (in): 3 1/18
Height (mm): 160
Height (in): 6 <sup>5</sup> / <sub>16</sub>
Light Distribution: Adjustable / Direct
Fixture Finish: MWL / MBQ
Fixture Material: Extruded Aluminum

#### **ELECTRICAL**

Lamp Type: LED	
Input Wattage (W): 5	
Dimming: Electronic Low Voltage Dimming	
Input Voltage (V): 120Vac Direct Line	
LED	
Number of LEDs: 1	
Color Temperature (°K): 3000	

Number of LEDs: 1	
Color Temperature (°K): 3000	
Max. Delivered Lumen (lm): 500	
CRI: >90 CRI	
Lamp Life (hrs): 50000	

#### OPTICAL

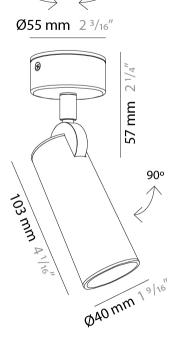
Beam Angle: 35 Adjustability: Rotational 300°; Tilt 90°

### RATINGS AND CERTIFICATIONS

Certified By: Certified for North American Standards
IP rating: IP20





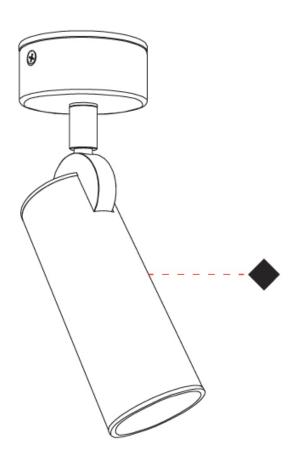






D92247-

PROJECT	
ТУРЕ	
SPECIFIER	
QUANTITY	
DATE	







#### D92249-

base number

Finish Options

 $1. To \ build\ a\ product\ code\ in\ our\ configurator\ select\ the\ specify\ button\ on\ the\ base\ model\ \#\ product\ page$ 

2. To build a manual product code on this datasheet choose from the options listed below in blue font and add the suffix to the base model #

#### GENERAL

Series: Haul	
Subseries: Haul - Ceiling	
Brand: Milan	
Division: Design	
Mounting Type: Surface	
Mounting Location: Ceiling	
Subcategory: Downlight	

#### PHYSICAL

Shape: Cylinder
Diameter (mm): 55
Diameter (in): $2\frac{3}{16}$
Height (mm): 93
Height (in): 3 11/16
Light Distribution: Direct
Fixture Finish: MWL / MBQ
Fixture Material: Extruded Aluminum

#### **ELECTRICAL**

Lamp Type: LED
Input Wattage (W): 7
Dimming: Electronic Low Voltage Dimming
Input Voltage (V): 120Vac Direct Line

#### LED

Number of LEDs: 1 Color Temperature (°K): 3000 Max. Delivered Lumen (lm): 655 CRI: >90 CRI Lamp Life (hrs): 50000	Number of LEDs: 1
	Color Temperature (°K): 3000
	Max. Delivered Lumen (lm): 655
	CRI: >90 CRI
	Lamp Life (hrs): 50000

### OPTICAL

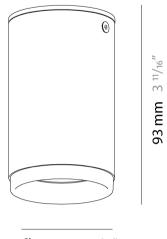
Beam Angle: 35

## RATINGS AND CERTIFICATIONS

Certified By: Certified for North American Standards







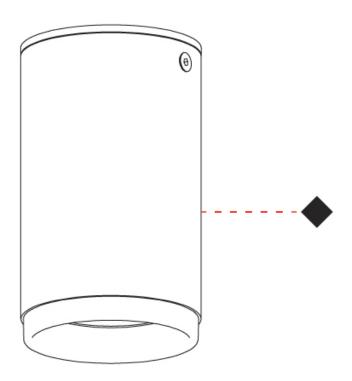
Ø55 mm 2 3/16"





D92249-

PROJECT	
YPE	
SPECIFIER	
QUANTITY	
DATE	







#### D92250-

base number

Options

 $1. To \ build\ a\ product\ code\ in\ our\ configurator\ select\ the\ specify\ button\ on\ the\ base\ model\ \#\ product\ page$ 

2. To build a manual product code on this datasheet choose from the options listed below in blue font and add the suffix to the base model #

#### GENERAL

Series: Haul	
Subseries: Haul - Ceiling	
Brand: Milan	
Division: Design	
Mounting Type: Surface	
Mounting Location: Ceiling	
Subcategory: Downlight	

#### PHYSICAL

Shape: Cylinder
Diameter (mm): 55
Diameter (in): 2 $\frac{3}{16}$
Height (mm): 210
Height (in): 8 1/4
Light Distribution: Direct
Fixture Finish: MWL / MBQ
Fixture Material: Extruded Aluminum

#### **ELECTRICAL**

Lamp Type: LED	
Input Wattage (W): 7	
Dimming: Electronic Low Voltage Dimmin	g
Input Voltage (V): 120Vac Direct Line	

LED	
Number of LEDs: 1	
Color Temperature (°K): 3000	
Max. Delivered Lumen (lm): 655	
CRI: >90 CRI	
Lamp Life (hrs): 50000	
ORTICAL	

#### OPTICAL

Beam Angle: 35

## RATINGS AND CERTIFICATIONS

Certified By: Certified for North American Standards







Ø55 mm 2 3/16"





D92250-

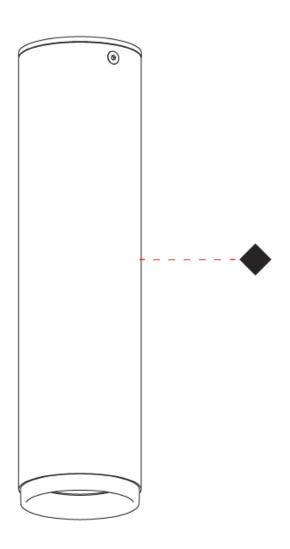
PROJECT

TYPE

SPECIFIER

QUANTITY

DATE





# **ZANEEN**®

## **HAUL TRACK**

### D96070-

base number

Finish Options

 $1. To \ build\ a\ product\ code\ in\ our\ configurator\ select\ the\ specify\ button\ on\ the\ base\ model\ \#\ product\ page$ 

2. To build a manual product code on this datasheet choose from the options listed below in blue font and add the suffix to the base model #

#### GENERAL

Series: Haul	
Brand: Milan	
Division: Design	
Mounting Type: Track	
Mounting Location: Ceiling	
Subcategory: Spots	

Subcategory: Spots		
PHYSICAL		
Shape: Cylinder		
Diameter (mm): 40		
Diameter (in): 1 ½		
Height (mm): 203		
Height (in): 8		
Max. Overall Height (mm): 1300		
Max. Overall Height (in): 51 $\frac{3}{16}$		
Light Distribution: Direct		
Fixture Finish: MWL / MBQ		
Fixture Material: Extruded Aluminum		

#### **ELECTRICAL**

Lamp Type: LED	
Input Wattage (W): 5	
Dimming: Electronic Low Voltage Dimming	
Input Voltage (V): 120Vac Direct Line	

#### LED

Number of LEDs: 1	
Color Temperature (°K): 3000	
Max. Delivered Lumen (lm): 500	
CRI: >90 CRI	
Lamp Life (hrs): 50000	

### OPTICAL

Reflector*: 35	
Beam Angle: 35	


**RATINGS AND CERTIFICATIONS** 

## Certified By: Certified for North American Standards

ΙP	rating:	IP20

PROJECT	
TYPE	
SPECIFIER	
QUANTITY	
DATE	





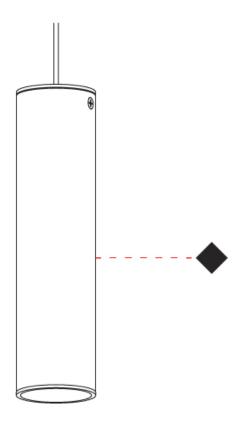




**HAUL TRACK** 

D96070-

PROJECT	
TYPE	
SPECIFIER	
QUANTITY	
DATE	





# **ZANEEN**®

## **HAUL TRACK**

### D96071-

base number

Options

 $1. To \ build\ a\ product\ code\ in\ our\ configurator\ select\ the\ specify\ button\ on\ the\ base\ model\ \#\ product\ page$ 

2. To build a manual product code on this datasheet choose from the options listed below in blue font and add the suffix to the base model #

#### GENERAL

CLITETOLE
Series: Haul
Brand: Milan
Division: Design
Mounting Type: Track
Mounting Location: Ceiling
Subcategory: Spots

Subcategory. Spots
PHYSICAL
Shape: Cylinder
Diameter (mm): 55
Diameter (in): 2 $\frac{3}{16}$
Height (mm): 203
Height (in): 8
Max. Overall Height (mm): 1300
Max. Overall Height (in): 51 $\frac{3}{16}$
Light Distribution: Direct
Fixture Finish: MWL / MBQ
Fixture Material: Extruded Aluminum

#### **ELECTRICAL**

Lamp Type: LED
Input Wattage (W): 7
Dimming: Electronic Low Voltage Dimming
Input Voltage (V): 120Vac Direct Line

#### LED

Number of LEDs: 1	
Color Temperature (°K): 3000	
Max. Delivered Lumen (lm): 665	
CRI: >90 CRI	
Lamp Life (hrs): 50000	

#### OPTICAL

Reflector°: 35		
Beam Angle: 35		

## RATINGS AND CERTIFICATIONS

Certified By: Certified for North American Standards
IP rating: IP20

PROJECT
TYPE
SPECIFIER
QUANTITY
DATE





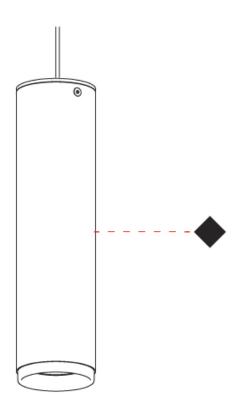




**HAUL TRACK** 

D96071-

PROJECT	
YPE	
PECIFIER	
QUANTITY	
ATE	_





## ZANEEN

## **HAUL TRACK**

#### D96072-

base number

Options

1.To build a product code in our configurator select the specify button on the base model # product page

2. To build a manual product code on this datasheet choose from the options listed below in blue font and add the suffix to the base model #

#### **GENERAL**

Series: Haul Brand: Milan Division: Design Mounting Type: Track Mounting Location: Ceiling

Subcategory: Spots PHYSICAL Shape: Cylinder Diameter (mm): 40 Diameter (in):  $1\frac{9}{16}$ Height (mm): 203 Height (in): 8 Max. Overall Height (mm): 1300 Max. Overall Height (in): 51 \(^1\_{16}\) Light Distribution: Direct Fixture Finish: MWL / MBQ Fixture Material: Extruded Aluminum

#### **ELECTRICAL**

Lamp Type: LED Input Wattage (W): 5 Dimming: Electronic Low Voltage Dimming Input Voltage (V): 120Vac Direct Line

Color Temperature (°K): 3000 Max. Delivered Lumen (lm): 500 CRI: >90 CRI Lamp Life (hrs): 50000

### OPTICAL

Reflector°: 35 Beam Angle: 35

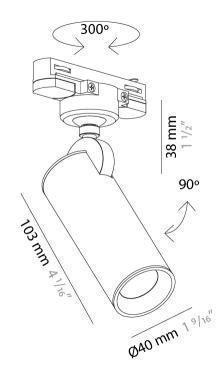
#### RATINGS AND CERTIFICATIONS

Certified By: Certified for North American Standards

IP rating: IP20

PROJECT TYPE SPECIFIER QUANTITY DATE





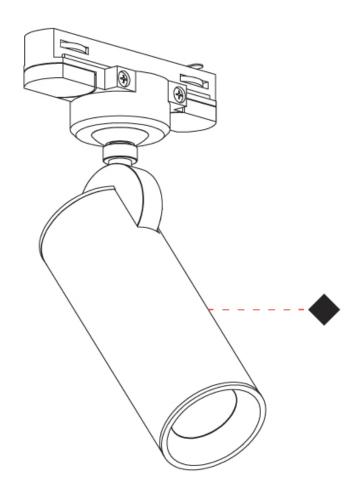




**HAUL TRACK** 

D96072-

ROJECT	
YPE	_
PECIFIER	_
UANTITY	_
ATE	_





# ZANEEN.

## **HAUL TRACK**

#### D96073-

base number

Options

1.To build a product code in our configurator select the specify button on the base model # product page

2. To build a manual product code on this datasheet choose from the options listed below in blue font and add the suffix to the base model #

#### GENERAL

Series: Haul
Brand: Milan
Division: Design
Mounting Type: Track
Mounting Location: Ceiling
Subcategory: Spots

PHYSICAL
Shape: Cylinder
Diameter (mm): 55
Diameter (in): 2 $\frac{3}{16}$
Height (mm): 203
Height (in): 8
Max. Overall Height (mm): 1300
Max. Overall Height (in): 51 $\frac{3}{16}$
Light Distribution: Direct
Fixture Finish: MWL / MBQ
Fixture Material: Extruded Aluminum

#### **ELECTRICAL**

Lamp Type: LED
Input Wattage (W): 7
Dimming: Electronic Low Voltage Dimming
Input Voltage (V): 120Vac Direct Line

#### LED

Number of LEDs: 1	
Color Temperature (°K): 3000	
Max. Delivered Lumen (lm): 665	
CRI: >90 CRI	
Lamp Life (hrs): 50000	

#### OPTICAL

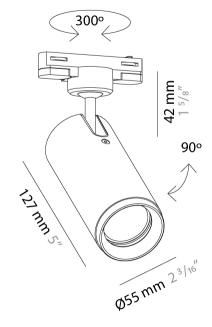
Reflector*:	35		
Beam Angl	e: 35		

### Certified By: Certified for North American Standards IP rating: IP20

**RATINGS AND CERTIFICATIONS** 

PROJECT
ТҮРЕ
SPECIFIER
QUANTITY
DATE





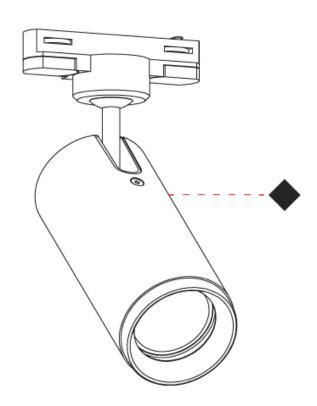




**HAUL TRACK** 

D96073-









## **HAUL**

PROJECT
TYPE
SPECIFIER
QUANTITY
DATE

#### **Fixture Finish**

Matte White Lacquer - MWL



**Digital:** Not all screens are calibrated the same, and therefore, colors will appear differently between screens. **Physical:** When texture is involved, there will be variations in color, character and tone within a product series and between product families.





## **HAUL**

	PROJECT
	TYPE
	SPECIFIER
	QUANTITY
	DATE

## **LEGEND**

T T	Var tr		a NR		special LED (upon request) PGP_PGPW_tunable
<u></u>	floor-mounted	Á	pivotable	⊛	special LED (upon request) RGB, RGBW, tunable, gold+, meat+, art+, fashion+
7	wall and ceiling: recessed and surface mounted	S	rotating	0	warm dim / natural dimming LED
$\uparrow$	ceiling-mounted and wall-mounted	Œ	illuminate tilted	0	rechargeable battery powered
$\rightarrow$	wall-mounted	I	color of suspension cable	THESE	fixture with natural vivid LED (upon request)
Y	omni-directional light distribution	<b>←</b>	length of suspension cable	CRI	color rendering index
	direct light distribution		reflector degree selection	(K)	color temperature
	direct/indirect light distribution	s s	super spot	LM	lumen (luminous flux)
Y	indirect light distribution	*	lens	₩)	efficacy (lumens per watt)
	asymmetric light distribution	8	lens pack	UGR	Unified Glare Rating (UGR) range from 5-40
	aura light distribution	0	shine ring	*	marine grade (AISI 316 stainless steel)
R	round wall or ceiling cut-out	0	integrated shine ring with diffuser	3	walk on
Z)	square wall or ceiling cut-out	Ġ	free individual colors 01-29	<b>②</b>	drive on
4	the supplied jig specifies the cutout dimensions	C	individual colors: 00 (free of charge), 01-25 (extra charge)	DSC	Dark Sky Compliance
<b>□</b> +,+	minimum distance (meters) lamp - object	<b>♦</b>	luminaire part to be colored (F1)	Ġ	Americans with Disabilities Act (less than 4" off the wall located between 27"-84" from floor)
$\hat{\perp}$	recessed depth	lack	luminaire part to be colored (F2)		lamp protected against explosion
1	ceiling thickness in mm	•	luminaire part to be colored (F3)		blown glass using traditional methods by master glass blower
1	ceiling thickness selection		luminaire part to be colored (F4)	<b>(</b> )	acoustic material
	dimmable DP (phase), DV (0-10V), DD (dali), DS (step-dim)	•	luminaire part to be colored (F5)		protection class I, protection insulation
<u>جه</u>	included or excluded LED driver/transformer/ control gear	•	color of 3-circuit adaptor		protection class II, protection insulation
8	separately switchable	$\odot$	indirect diffuser	. <b>(II</b> )	ETL Certified to UL and CSA Standards
<b>9</b>	sensor	O	direct diffuser	։ (Մ) «s	UL Certified to UL and CSA Standards
	remote control	$\odot$	ball-proof (upon request)	<b>(1)</b>	CSA Certified to UL and CSA Standards
9	available upon request	0	accessory	<b>(Z</b> )	Certified for North American Standards

## **IP RATING**

IP20	protected against ingress of solid bodies greater than 12.5mm (finger)
IP33	protected against ingress of solid bodies greater than 2.5mm protected against sprays of water up to 60 degrees from the vertical (rain)
IP40	protected against ingress of solid bodies greater than 1mm (wire) no protection against the ingress of moisture
IP43	protected against ingress of solid bodies greater than 1mm (wire) protected against sprays of water up to 60 degrees from the vertical (rain)
IP44	protected against ingress of solid bodies greater than 1mm (wire) protected against water splashed from all directions
IP54	protected against limited ingress of dust (wet rooms/covered outdoor areas) protected against water splashed from all directions
IP65	protected against ingress of dust protected against jets of water
IP66	protected against ingress of dust protected against powerful jets of water or heavy seas
IP67	protected against ingress of dust protected against immersion of water between 15cm - 1m for 30 minutes
IP68	protected against ingress of dust protected against immersion of water under pressure for long periods

## **IK RATING**

above the surface)

IK02	protected against 0.2 joules impact (equivalent to 0.25kg mass dropped from 80mm above the surface)
ІКОЗ	protected against 0.35 joules impact (equivalent to 0.25kg mass dropped from 140mm above the surface)
IK04	protected against 0.5 joules impact (equivalent to 0.25kg mass dropped from 200mm above the surface)
IK05	protected against 0.7 joules impact (equivalent to 0.25kg mass dropped from 280mm above the surface)
IK06	protected against 1 joules impact (equivalent to 0.25kg mass dropped from 400mm above the surface)
IK07	protected against 2 joules impact (equivalent to 0.5kg mass dropped from 400mm above the surface)
IK08	protected against 5 joules impact (equivalent to 1.7kg mass dropped from 300mm above the surface)
IK09	protected against 10 joules impact (equivalent to 5.0kg mass dropped from 200mm above the surface)

protected against 20 joules impact (equivalent to 5.0kg mass dropped from 400mm above the surface)

protected against 0.14 joules impact (equivalent to 0.25kg mass dropped from 56mm